Product data sheet

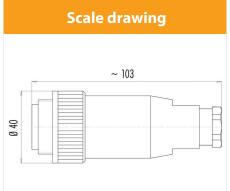
Power connectors

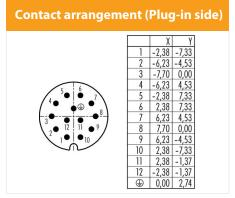


Product description RD30 cable connector, Contacts: 12+PE, 14.0 - 18.0 mm, shielding is not possible, solder, IP65

RD30 series 694 Order number 99 0717 03 13







You can find the component part drawing on the next page.

Technical data

General values

Connector design Connector locking system Termination Wire gauge (mm) Wire gauge (AWG) Cable outlet Upper limit temperature Customs tariff number Packaging Unit

cable connector screw solder max. 1.00 mm² max. 17 14.0 - 18.0 mm 100°C 85369010 10

Electrical values

Rated current (40 °C) 6 A Rated voltage 250 V Rated impulse voltage Pollution degree Overvoltage category Ш Insulating material group Insulation resistance $\geq 10^{10}\,\Omega$ EMC compliance Degree of protection Mechanical operation

Material

Contact material Contact plating Contact body material Housing material REACH SVHC

4000 V

shielding is not possible

CuZn (brass) Ag (silver)

PA (UL94 HB)

> 500 Mating cycles

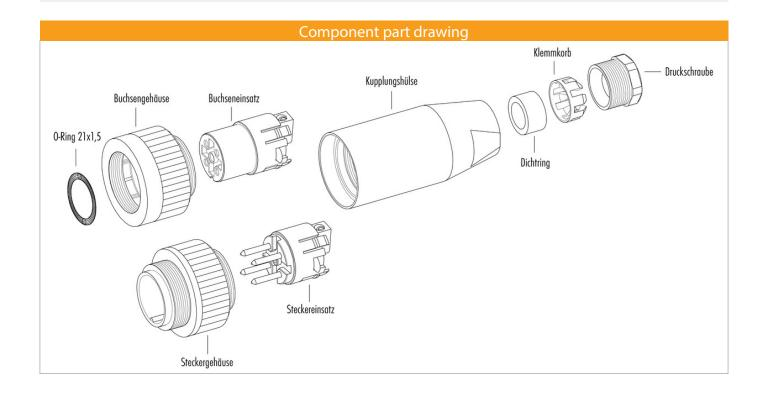
Product data sheet

Power connectors



Product description RD30 cable connector, Contacts: 12+PE, 14.0 - 18.0 mm, shielding is not possible, solder, IP65

Area **RD30 series 694** Order number **99 0717 03 13**



Product data sheet

Power connectors



Product description RD30 cable connector, Contacts: 12+PE, 14.0 - 18.0 mm, shielding is not possible, solder, IP65

Area **RD30 series 694** Order number **99 0717 03 13**

Security notices

The connector must not be connected or separated under load. Non-observance and incorrect use can result in personal injury.

The connectors are designed for use in plant, control system and electrical equipment. The end user is responsible for checking whether the connectors are suitable for use in other applications.

To prevent the connector being opened unintentionally when used in electrical circuits containing hazardous life parts, the thread between the housing and the connector head must be secured using a suitable cyanoacrylate adhesive. This does not apply to connectors used in SELV and PELV circuits according to IEC 61140 (EN 61140, VDE 0140-1)

Connectors used in electrical circuits containing hazardous life parts must only be assembled and used by or under the supervision of persons with the requisite electrotechnical training, taking the applicable regulations and standards into account.

Connectors with degree of protection IP 67 and IP 68 are not suitable for use under water. When used outdoors, the connectors must be separately protected against corrosion. For further information about IP degrees of protection refer to 'Technical support' in the Download Centre.

To lock the cable connector to the equipment connector, the threaded ring is tightened until it is 'finger-tight' (approx. 50 cNm).